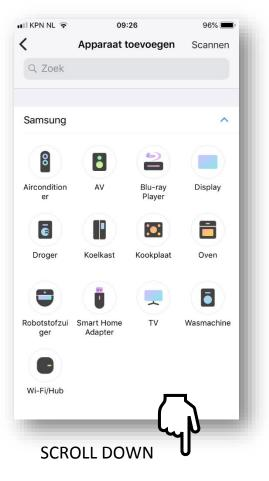
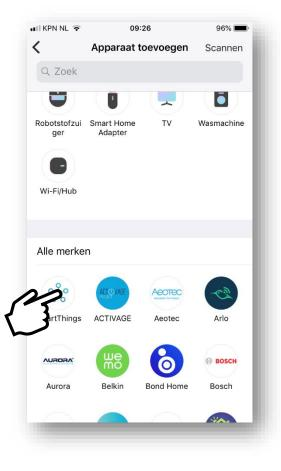
ADD FOREST SHUTTLE Z-WAVE TO THE SAMSUNG SMARTTHINGS HUB

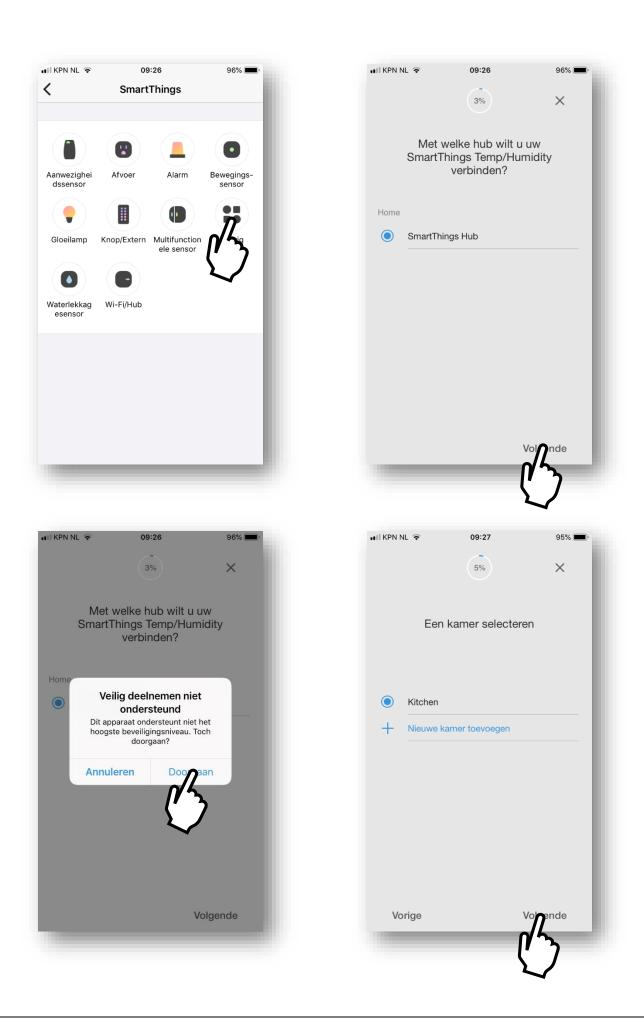
Make sure the SmartThings Hub is already configured to the app on your phone or tablet







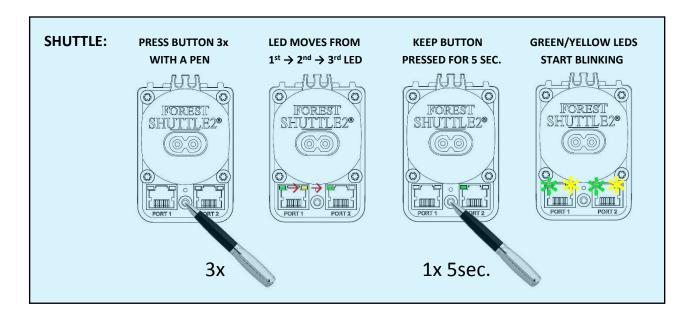








NOW PUT YOUR SHUTTLE MOTOR IN INCLUDE MODE:



📶 KPN NL 🔶	09:27	95% 🔳
	\checkmark	
\	/erbonden met	
	Kitchen - Home	
	Openen	
	Window Shade	
		Gened
		14 J
	۷	\checkmark

NOW YOU CAN CONTROL THE SHUTTLE MOTOR AND ADD SCENES OR AUTOMATIC SETTINGS:

🗤 KPN NL 후 09:27 95% 📼	••• KPN NL 😨 09:27 95%	,
≡ Home + i	< Window Shade Home - Kitchen	
	Raambedekking	
Llowe		
Home		
	Gesloten	
Kitchen >	Voorinstelling	
Openen 😥 Verbonden	Tik op de knop om naar de vooraf ingestelde positie te verplaatsen.	
Window Shate > SmartThings Hub >	Niveau rolgordijn	
	0%	
	100 9	%
	0 %	